Somerset II

5 Bedrooms / 3.5 Baths 3,480 - 3,600 sq ft



Elevation A



Elevation B



Elevation C



*Information believed accurate but not warranted. All drawings and elevation renderings are artistic representations only. Floor plan details & final decisions to be made by Kerley Family Homes. This document is for informational purposes only and is subject to change without notice. Please contact onsite agent for details regarding availability, lots and options. Updated 06/25/20.

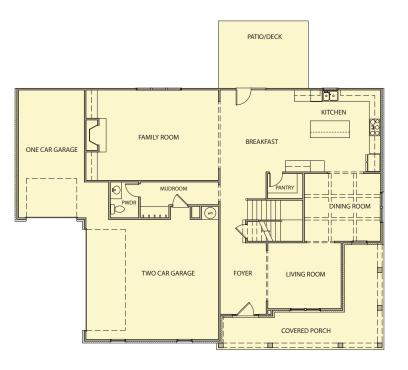


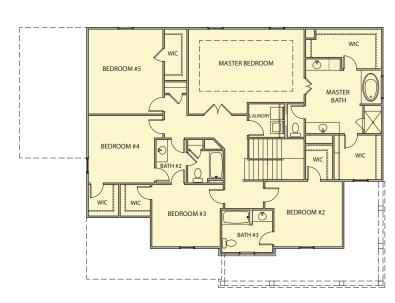
Somerset II

5 Bedrooms / 3.5 Baths 3,480 - 3,600 sq ft

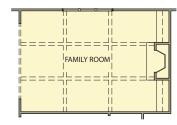


First Floor Second Floor





Opt. Covered Ceiling



*Information believed accurate but not warranted. All drawings and elevation renderings are artistic representations only. Floor plan details & final decisions to be made by Kerley Family Homes. This document is for informational purposes only and is subject to change without notice. Please contact onsite agent for details regarding availability, lots and options. Updated 06/25/20.

