## Madeline

3 Bedrooms / 2.5 Baths 2,010 sq ft



## **Elevation AA**



**Elevation BB** 



**Elevation CC** 



\*Information believed accurate but not warranted. All drawings and elevation renderings are artistic representations only. Floor plan details & final decisions to be made by Kerley Family Homes. This document is for informational purposes only and is subject to change without notice. Please contact onsite agent for details regarding availability, lots and options. Updated 04/25/22.



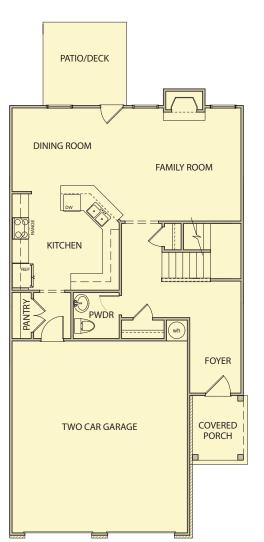


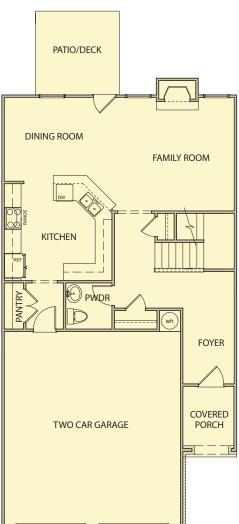
## Madeline

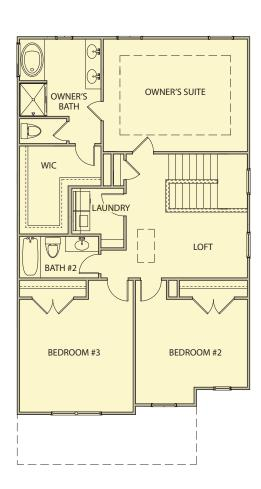
3 Bedrooms / 2.5 Baths 2,010 sq ft



First Floor AA First Floor BB & CC Second Floor







Opt. Covered Patio



\*Information believed accurate but not warranted. All drawings and elevation renderings are artistic representations only. Floor plan details & final decisions to be made by Kerley Family Homes. This document is for informational purposes only and is subject to change without notice. Please contact onsite agent for details regarding availability, lots and options. Updated 04/25/22.



