Monroe

4 Bedrooms / 2.5 Baths 2,588 sq ft EXECUTIVE SERIES



Elevation AA



Elevation BB



Elevation FH-1



Elevation CC



Elevation FH-2



*Information believed accurate but not warranted. All drawings and elevation renderings are artistic representations only. Floor plan details & final decisions to be made by Kerley Family Homes. This document is for informational purposes only and is subject to change without notice. Please contact onsite agent for details regarding availability, lots and options. Updated 12/2/22.

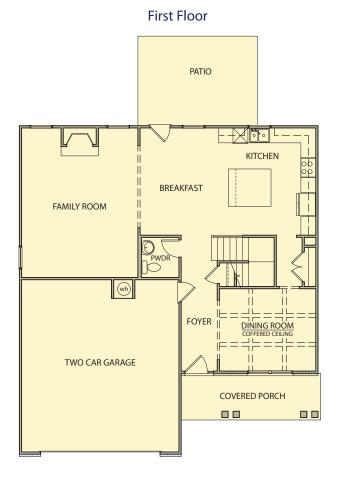


Monroe

4 Bedrooms / 2.5 Baths 2,588 sq ft **EXECUTIVE SERIES**





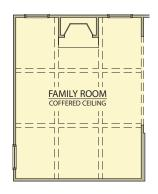




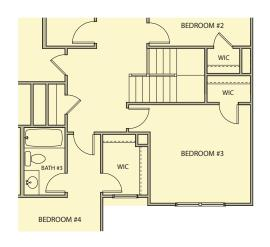
Opt. Owner's Shower



Opt. Coffered Ceiling



Opt. Bath #3



Opt. Covered Porch









*Information believed accurate but not warranted. All drawings and elevation renderings are artistic representations only. Floor plan details & final decisions to be made by Kerley Family Homes. This document is for informational purposes only and is subject to change without notice. Please contact onsite agent for details regarding availability, lots and options. Updated 12/2/22.

